BLACK COUNTRY SECTOR DASHBOARD - Transport Technologies - Wolverhampton

43,100

2030

Ambition

36.700

2013

UK Transport Technologies:

7.4% of BC total Jobs



Black Country Strategic Economic Plan

People, Place & Business: 12 strategic programmes

Advanced

Manufacturing,

Building Tech,

Transport

Technologies,

Business

Services, 18%

Black Country Transformational & Enabling Sectors

Transformational Sector:

Transport Technologies





Proportion of

iobs

per sector

Wolverhampton

CURRENT JOBS

Public Sector,

15.3%

Retail, 17.7%

Current Wolverhampton Jobs: 8,800 9% of total jobs

Sports, 1.7%

Growth Ambition: 43.100 + 6,400 jobs

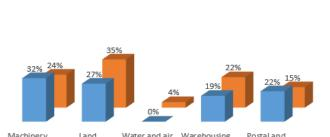
36,200

2004

Baseline

Most important sector: Machinery, motor vehicles and other transport (32%)



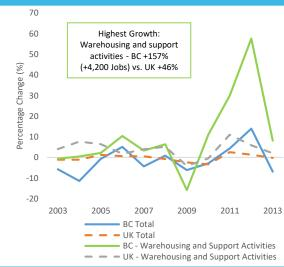


Machinery, Land motor transport and transport vehicles and transport via other pipelines transport

Warehousing courier and support activities activities

■BC ■UK

Growth Rates 2003 - 2013: BC: - 10.3% (-4,200 Jobs) UK: - 2.1%





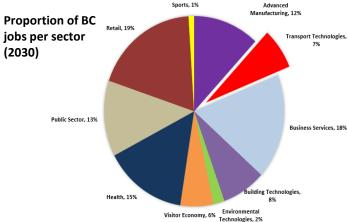
FUTURE JOBS (2030)

Health, 15.1%

Future Jobs: 43,100 7% of total BC jobs

Visitor Environmental

Economy, 5.8% Tech, 1%

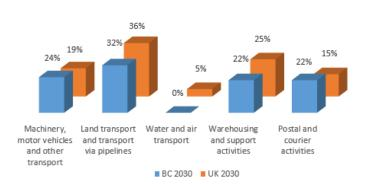


Future trends:

- High speed rail Light rail and tram routes
- Route planning: smaller, frequent delivery
- Integration of road and rail
- Optimisatition of transport capacity
- Intelligent transport (Driverless vehicles)

Most important sector: Land transport and transport pipelines (32%)

Proportion of Jobs Sub-sectors: BC & UK 2030



10,600 total requirement in BC transport and storage.

Replacement and Expansion Demand: Transport Technologies (2014 - 2024)

